Run on dataset2fps

noham

July 18, 2024

Section 1 1

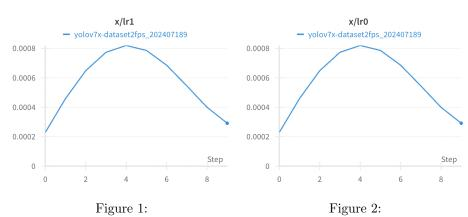


Figure 2:

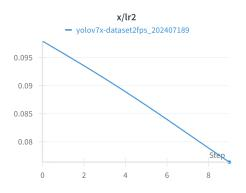
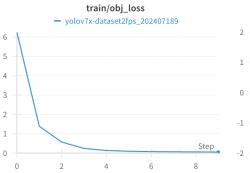


Figure 3:



train/cls_loss
- yolov7x-dataset2fps_202407189

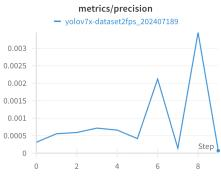
2
1
0
-1
-2
0
2
4
6
8

Figure 4:

Figure 5:



Figure 6:



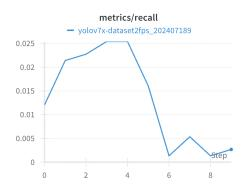
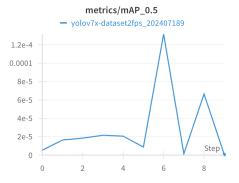


Figure 7:

Figure 8:

References

[1] Weights and biases.



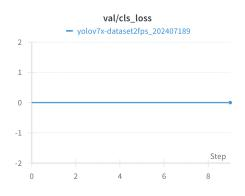
- yolov7x-dataset2fps_202407189

1.2e-5
1e-5
8e-6
6e-6
4e-6
2e-6
0
0
2
4
6
8

metrics/mAP_0.5:0.95

Figure 9:

Figure 10:



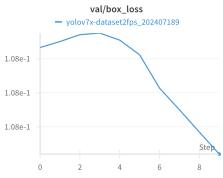


Figure 11:

Figure 12:

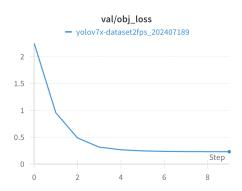


Figure 13:

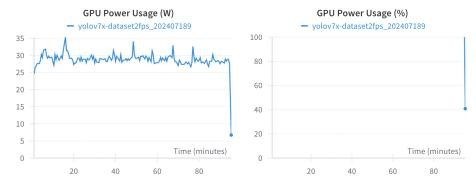


Figure 14:

Figure 15:

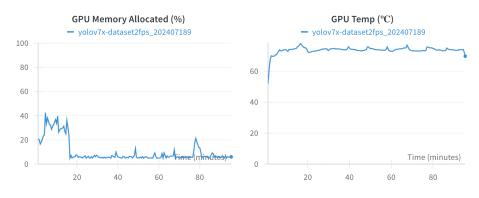


Figure 16:

Figure 17:

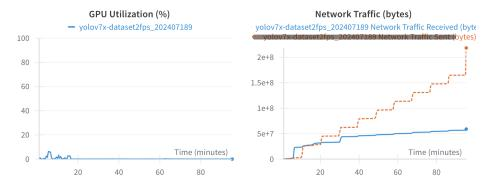


Figure 18:

Figure 19: